

Ilima Intermediate

91-884 Fort Weaver Road, Ewa Beach, Hawaii | Oahu | Campbell-Kapolei Complex Area

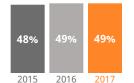
THE STRIVE HI SCHOOL PERFORMANCE REPORT is an annual snapshot of a school's performance on key indicators of student success. This report shows schools' progress on the Department and Board of Education's Strategic Plan and federally-required indicators under the Every Student Succeeds Act. These results help inform action for teachers, principals, community members, and other stakeholders.



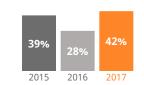
How are students performing in each subject?

Measures the percent of students meeting the standard/who are proficient on state assessments.

Language Arts Math Science





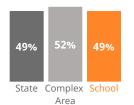


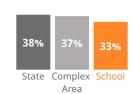


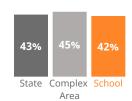
How are students performing compared to others?

Compares the percent of students meeting the standard/who are proficient on state assessments.

Language Arts Math Science









How are student subgroups performing?

High Needs: English learners, economically disadvantaged, and students receiving Special Education services. Non-High Needs: All other students.

Language Arts Math

61% 39% 42% 26%

Non-High Needs High Needs Non-High Needs High Needs

Achievement gap:
22 points Achievement gap:
16 points



of students learning English are on-track to English language proficiency



How do students' progress compare to their peers'?

The Median Growth Percentile (MGP) shows the relative progress of the average student on state assessments. For example, an MGP of 60 means the average student performance was better than 60% of students that scored similarly on previous state assessments.

English Language Arts 2016: 54 Math 2016: 41



How many 8th graders read on grade level?

64% of 8th graders read near, at, or above grade level

15]

How many students missed 15 or more days of school this year?





Do students feel safe at this school?

Measures student responses on the Safety dimension of the School Quality Survey.





Our Students • Our Future • Our Promise

How do you measure how well a school is doing? In our estimation, it's more than scores on high-stakes tests. Schools should show that they are supporting children along the educational pipeline toward college, career, and community readiness. Are our students attending school? Are they graduating? Are they going to college? And how successfully are schools reducing the achievement gap between highneeds and non-high needs students?

The Strive HI Performance System was designed to account for these factors in student success. Initially created in 2013 by a U.S. Department of Education waiver from certain aspects of the former No Child Left Behind Act, Strive HI has been refocused by the goals and priorities of the 2017-2020 Department of Education and Board of Education Strategic Plan, the governing document for the public education system. Our Strategic Plan provides a common foundation of expectations and supports for public education, centering on closing the achievement gap to ensure equity and excellence in our schools.

Learn more at http://bit.ly/StriveHISystem

Ilima Intermediate

91-884 Fort Weaver Road, Ewa Beach, Hawaii | Oahu | Campbell-Kapolei Complex Area

Our Story

Ilima Intermediate provides whole-child learning approaches geared towards preparing students for college, careers and civic responsibilities. Home to approximately 875 students, Illima Intermediate educates students from five elementary feeder schools (Holomua, Iroquois Point, Kaimiloa, Pohakea and Ewa Beach Elementary).

The campus offers specialized supports for English Learners and special education needs, as well as various extracurricular programs. To support the school's vision of reaching the summit of college and career readiness, Ilima Intermediate implements both the AVID and STEM Project Lead the Way programs.

In alignment with the Association for Middle Level Education, Ilima Intermediate's students follow a teaming structure, participate in an advisory period, and teachers loop with their students during the two years.

Ilima Intermediate successfully completed its WASC Mid-cycle review held in March of 2017. As Ilima Intermediate proceeds with its continuous school improvement efforts, administration and its staff has begun to incorporate research and evidence-based practices with John Hattie's Visible Learning. The journey with Visible Learning will specifically start with John Hattie's mindframes, learning intentions and success criteria in SY 2017-2018.

The Strategic Plan

The Strategic Plan describes shared objectives for equity and excellence for every child. To measure progress on the Strategic Plan, we report on key statewide success indicators. These indicators represent the health of public education, focusing on those which have greatest impact on student success, as well as state and federal requirements. They do not comprehensively represent the diverse measures of success valued by our nearly 300 schools. Schools address their unique approach to indicators through their Academic and Financial Plans and charter school contracts. Learn more at http://bit.ly/1WggOrL

About Our School

Principal | Christopher Bonilla Grades | 7-8 808-687-9300 ilimaintermediate.com

886

students enrolled



of students are English language learners



of students receive Special Education services



of students are eligible for Free or Reduced Lunch



of students receiving Special Education services are in general education classes most of the day



Ilima Intermediate

91-884 Fort Weaver Road, Ewa Beach, Hawaii | Oahu | Campbell-Kapolei Complex Area

THE STRIVE HI SCHOOL PERFORMANCE REPORT is an annual snapshot of a school's performance on key indicators of student success. This report shows schools' progress on the Department and Board of Education's Strategic Plan and federally-required indicators under the Every Student Succeeds Act. These results help inform action for teachers, principals, community members, and other stakeholders.



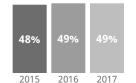
How are students performing in each subject?

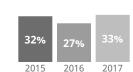
Measures the percent of students meeting the standard/who are proficient on state assessments.

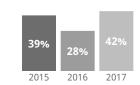
Language Arts

Math

Science









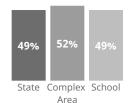
How are students performing compared to others?

Compares the percent of students meeting the standard/who are proficient on state assessments.

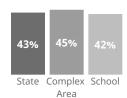
Language Arts

Math

Science









How are student subgroups performing?

High Needs: English learners, economically disadvantaged, and students receiving Special Education services. Non-High Needs: All other students.

Language Arts

Math

61% 39% 42% 26%

Non-High Needs High Needs Non-High Needs High Needs

Achievement gap:
22 points

Achievement gap:
16 points



of students learning English are on-track to English language proficiency



How do students' progress compare to their peers'?

The Median Growth Percentile (MGP) shows the relative progress of the average student on state assessments. For example, an MGP of 60 means the average student performance was better than 60% of students that scored similarly on previous state assessments.

English Language Arts | 56 Math | 56

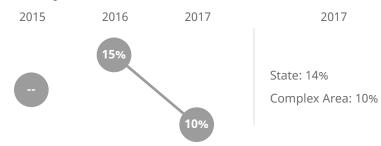


How many 8th graders read on grade level?

64% of 8th graders read near, at, or above grade level



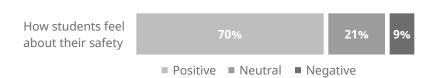
How many students missed 15 or more days of school this year?





Do students feel safe at this school?

Measures student responses on the Safety dimension of the School Quality Survey.





Our Students • Our Future • Our Promise

How do you measure how well a school is doing? In our estimation, it's more than scores on high-stakes tests.

Schools should show that they are supporting children along the educational pipeline toward college, career, and community readiness. Are our students attending school? Are they graduating? Are they going to college? And how successfully are schools reducing the achievement gap between highneeds and non-high needs

The Strive HI Performance System was designed to account for these factors in student success. Initially created in 2013 by a U.S. Department of Education waiver from certain aspects of the former No Child Left Behind Act, Strive HI has been refocused by the goals and priorities of the 2017-2020 Department of Education and Board of Education Strategic Plan, the governing document for the public education system. Our Strategic Plan provides a common foundation of expectations and supports for public education, centering on closing the achievement gap to ensure equity and excellence in our schools.

Learn more at http://bit.ly/StriveHISystem

Ilima Intermediate

91-884 Fort Weaver Road, Ewa Beach, Hawaii | Oahu | Campbell-Kapolei Complex Area

Our Story

Ilima Intermediate provides whole-child learning approaches geared towards preparing students for college, careers and civic responsibilities. Home to approximately 875 students, Illima Intermediate educates students from five elementary feeder schools (Holomua, Iroquois Point, Kaimiloa, Pohakea and Ewa Beach Elementary).

The campus offers specialized supports for English Learners and special education needs, as well as various extracurricular programs. To support the school's vision of reaching the summit of college and career readiness, Ilima Intermediate implements both the AVID and STEM Project Lead the Way programs.

In alignment with the Association for Middle Level Education, Ilima Intermediate's students follow a teaming structure, participate in an advisory period, and teachers loop with their students during the two years.

Ilima Intermediate successfully completed its WASC Mid-cycle review held in March of 2017. As Ilima Intermediate proceeds with its continuous school improvement efforts, administration and its staff has begun to incorporate research and evidence-based practices with John Hattie's Visible Learning. The journey with Visible Learning will specifically start with John Hattie's mindframes, learning intentions and success criteria in SY 2017-2018.

The Strategic Plan

The Strategic Plan describes shared objectives for equity and excellence for every child. To measure progress on the Strategic Plan, we report on key statewide success indicators. These indicators represent the health of public education, focusing on those which have greatest impact on student success, as well as state and federal requirements. They do not comprehensively represent the diverse measures of success valued by our nearly 300 schools. Schools address their unique approach to indicators through their Academic and Financial Plans and charter school contracts. Learn more at http://bit.ly/1WqqQrL

About Our School

Principal | Christopher Bonilla Grades | 7-8 808-687-9300 ilimaintermediate.com

886

students enrolled



of students are English language learners



of students receive Special Education services



of students are eligible for Free or Reduced Lunch



of students receiving Special Education services are in general education classes most of the day